

Malware Analysis Report

Pygmy Goat

TLP CLEAR

Network Device Backdoor.



Pygmy Goat

Network Device Backdoor.

Executive summary

- Uses LD PRELOAD to get loaded into /bin/sshd and hook its accept function.
- Listens on a raw socket for incoming ICMP packets to trigger a connect back, or uses the hooked accept function to search for a sequence of magic bytes in SSH connections.
- Functionality includes remote shell, packet capture, cron tasks, and creating a reverse SOCKS proxy server.

Introduction

Pygmy Goat is a native x86-32 ELF shared object that was discovered on Sophos XG firewall devices, providing backdoor access to the device.

The $\protect\operatorname{LD_PRELOAD}$ environment variable is used to load the shared object into the $\protect\operatorname{sshd}$ (SSH daemon) binary.

- Sample creates a raw ICMP socket to monitor for incoming packets, which contain an AES encrypted TCP callback IP and port for the sample to connect into for C2 functionality.
- Sample uses its LD_PRELOAD position to hook the socket accept function to peek at incoming traffic looking for a specific SSH protocol announcement, and then reusing that connection as an alternative means for C2.
- Sample uses a hardcoded embedded CA certificate masquerading as Fortinet to establish a TLS connection with the C2 and verify its peer.
- C2 commands enable the actor to establish a remote shell on the device, start a packet capture, create cron tasks, and create a reverse SOCKS proxy to send traffic to devices behind the firewall.

Malware details

Metadata

Filename	libsophos.so
Description	Malicious Shared Object loaded into /bin/sshd
Size	1,759,412 bytes
MD5	c71cd27efcdb8c44ab8c29d51f033a22
SHA-1	71f70d61af00542b2e9ad64abd2dda7e437536ff
SHA-256	6455de74ae15071fa98f18cdbc3148c967755e69df7dee747bc31d0387751162

Filename	libsophos.so
Description	Earlier variant of libsophos.so, missing the reverse proxy functionality, and using VMProtect to obfuscate the binary
Size	3,056,741 bytes
MD5	3f28196675dc8cb20cf5b5f80ea29310
SHA-1	7ace663c22b3e800fc17c1477d54b533f7002833
SHA-256	823b079c75f4e6a5905d9eea9a60c62e1f0995bfc25764d1ba0407a5bd78c962

Functionality

Persistence

Pygmy Goat expects to have been loaded into the /bin/sshd process using the $LD_PRELOAD$ environment variable, as evident by a hooked accept function, and immediate unset of the $LD_PRELOAD$ environment variable when the binary is loaded. This suggests that the actor achieves persistence on the victim device through setting the $LD_PRELOAD$ environment on boot, for example by modifying a start-up script, with similar contents to:

```
LD_PRELOAD="libsophos.so" /bin/sshd
```

This would ensure that the malicious <code>libsophos.so</code> file would be loaded into the next executed ssh daemon at system start, with the ability to overload existing functions in the <code>sshd</code> binary.

Backdoor

The Pygmy Goat libsophos.so binary has its INIT_ARRAY section populated with a single entry pointing at a main_constructor function (named by the embedded debug symbols left inside the binary), which is guaranteed to execute before the actual functionality of the sshd binary.

The main_constructor function forks so as not to block the loading of the legitimate sshd process, and then immediately unsets the LD_PRELOAD environment variable for itself and all future child forks; although it is worth noting the original parent sshd process would still have the LD_PRELOAD variable in its environment at this point.

The malware checks the uptime of the host system to ensure it has been up for over 60 seconds, sleeping if not. It then attempts to acquire an exclusive lock on a single-instance pid file at '/var/run/sshd.pid', to ensure it is the only instance of the malware currently executing. The malware forks again to launch a crond daemon through a statically compiled embedded BusyBox 1.33.1 to execute later cron tasks that the actor can deploy to the device through the malware.

Finally, the malware creates an ICMP raw socket to listen for all ICMP packets received by the device, as well as a Unix socket listening for connections to '/tmp/.sshd.ipc'

As Pygmy Goat is loaded into the sshd process with LD_PRELOAD, any symbols exported by the libsophos.so shared object will replace the functions of any symbols imported by /bin/sshd. Finding the intersection of the exports and imports of each reveals a single symbol; the accept function, effectively hooking any TCP connections made to the sshd daemon.

On being called, the hooked <code>accept</code> function uses <code>dlsym</code> to find and invoke the 'real' <code>accept</code> function. The function then does a non-consuming, non-blocking peek at the first 0×17 bytes which it repeats every 100 milliseconds for three seconds until either 0×17 bytes are seen, the connection drops, or the time elapses. If 0×17 bytes are seen, they are compared against a hardcoded string of bytes:

SSH-2.0-OpenSSH $5.3p1\r\n^{1}$

If these bytes are seen, the malware detects a backdoor SSH connection, establishing a connection to the /tmp/.sshd.ipc Unix socket created in the main_constructor function, which it uses to forward all data to and from the backdoor SSH connection.

The hooked accept function also unsets the LD_PRELOAD variable immediately when it is called.

Since the accept function is called in the parent sshd process which still had the LD_PRELOAD variable set, this hides the technique from casual forensics of the device as the environment variable is only set in the sshd process until the first time it accepts a TCP connection. That said, if the actor doesn't attempt to connect to a Pygmy Goat victim after it first boots, or the actor uses the ICMP wake up method, the LD_PRELOAD variable will never be unset in the parent sshd process.

¹ Although this is a legitimate OpenSSH protocol version, it was released in 2009 and presumably deemed unlikely to appear naturally by the malware developers in 2024.

Commands

Once a connection has been established with its C2, Pygmy Goat has a number of commands it can execute according to a command ID byte. Each command is detailed further in C2 Tasking.

Command ID	Description
0x01	Responds with the current date and time
0x02	Responds with system details
0x03	Spawns a /bin/sh shell
0×04	Spawns a /bin/csh shell
0x05	Spawns crontab to create new scheduled tasks
0x06	Starts a packet capture
0x07	Connects back to an EarthWorm Server (see <u>EarthWorm Reverse Socks Proxy</u>) to create a reverse SOCKS5 proxy

Communications

Pygmy Goat has two mechanisms that the actor can use to establish a C2 connection to the backdoor on demand:

- Port knock via ICMP raw socket.
- Response to the hooked SSH accept.

ICMP Port Knock

On receiving an ICMP packet of any type, Pygmy Goat will attempt to decrypt the first 0×10 bytes in the ICMP Data section with a hardcoded IV and key, using AES-256-CBC with null padding:

```
IV: 43 4a fc 1c 5d 9d 77 06 67 c1 c3 0e c1 37 47 bb
Key: 59 4b 6e 77 51 6a 6d 41 54 62 41 6e 52 6f 5a 6d
30 66 47 37 55 5a 57 62 32 59 55 78 55 51 50 77
```

Once decrypted, the first four bytes are compared to a magic byte sequence to ensure the data is in fact a C2 control packet and not a legitimate ICMP packet:

The next four bytes are treated as a big-endian IPv4 address, followed by two bytes of a big-endian TCP port number, with the remainder of the data being ignored.

All example data in this report has been generated in a virtual environment using the Pygmy Goat sample, and as such is indicative, rather than being procured from any victim or actor data.

Encrypted ICMP packet											
00 00 cc a2 5a 9d 00 0 dd 8a	1 d7 00 9e 6c 17 c0 82	6b 95 f0 fa 5b 5b 4e									
Echo (ping) reply	ICMP code	ICMP checksum									
ICMP identifier	Sequence Number	Encrypted Data									

Decrypted packet data											
ef 12 68 45 c0 a8 06 0	1 1e 61 00 00 00 00 00	00									
Magic validation	IPv4 Address	TCP port 7777									
bytes 192.168.6.1											
AES padding											

Once the C2 IPv4 address and TCP port have been extracted, Pygmy Goat establishes a TLS connection with the server, verifying the certificate presented by the server against a Root CA certificate embedded inside the <code>libsophos.so</code> binary (see TLS Root CA Certificate). This is somewhat noteworthy as it means the actor can send the ICMP packets from a different device to the C2 connect-back server.

The Root CA Certificate claims to have been issued by FortiGate, Fortinet Ltd., another network device vendor.

SSH Accept Hook

Once the hooked accept function has identified the SSH version magic bytes and delegated the connection over the Unix socket at '/tmp/.sshd.ipc', Pygmy Goat continues to perform a fake SSH handshake with hardcoded data, reading a fixed number of bytes in response, although ignoring the contents:

Fake S	Fake SSH Handshake (C2 -> Malware)																
0x0000 0x0010									4f	70	65	6e	53	53	48	5f	SSH-2.0-OpenSSH_ 5.3p1
9	SSH Version Exchange (peeked at following initial accept)																

Fake S	Fake SSH Handshake (Malware -> C2)															
0x0000	53	53	48	2d	32	2e	30	2d	44	38	70	6a	45	0d	0a	SSH-2.0-D8pjE
	SSH Version Exchange															

Fake SS	НН	anc	Ish	ake	:(M	alw	/are	; ->	C2))							
0x0000	00	00	05	4c	0a	14	fd	8d	cf	7b	16	6d	de	60	6f	f4	Lý.Ï{.mÞ`oô
0x0010	1c	19	89	c1	93	ee	00	00	00	80	63	75	72	76	65	32	Á.îcurve2
0x0020	35	35	31	39	2d	73	68	61	32	35	36	40	6c	69	62	73	5519-sha256@libs
0x0030	73	68	2e	6f	72	67	2c	64	69	66	66	69	65	2d	68	65	sh.org,diffie-he
0x0040	6с	6c	6d	61	6e	2d	67	72	6f	75	70	2d	65	78	63	68	11man-group-exch
0x0050	61	6e	67	65	2d	73	68	61	32	35	36	2c	64	69	66	66	ange-sha256,diff
0x0060	69	65	2d	68	65	6c	6c	6d	61	6e	2d	67	72	6f	75	70	ie-hellman-group
0x0070	2d	65	78	63	68	61	6e	67	65	2d	73	68	61	31	2c	64	-exchange-sha1,d
0x0080	69	66	66	69	65	2d	68	65	6c	6c	6d	61	6e	2d	67	72	iffie-hellman-gr
0x0090	6f	75	70	31	34	2d	73	68	61	31	00	00	00	13	73	73	oup14-sha1ss
0x00a0	68	2d	72	73	61	2c	73	73	68	2d	65	64	32	35	35	31	h-rsa,ssh-ed2551
0x00b0	39	00	00	00	bb	63	68	61	63	68	61	32	30	2d	70	6f	9»chacha20-po
0x00c0	6с	79	31	33	30	35	40	6f	70	65	6e	73	73	68	2e	63	ly1305@openssh.c
0x00d0	6f	6d	2c	61	65	73	31	32	38	2d	63	74	72	2c	61	65	om,aes128-ctr,ae
0x00e0	73	31	39	32	2d	63	74	72	2c	61	65	73	32	35	36	2d	s192-ctr,aes256-
0x00f0	63	74	72	2c	61	72	63	66	6f	75	72	32	35	36	2c	61	ctr,arcfour256,a
0x0100	72	63	66	6f	75	72	31	32	38	2c	61	65	73	31	32	38	rcfour128,aes128
0x0110	2d	63	62	63	2c	33	64	65	73	2d	63	62	63	2c	62	6c	-cbc,3des-cbc,bl
0x0120	6f	77	66	69	73	68	2d	63	62	63	2c	63	61	73	74	31	owfish-cbc,cast1
0x0130	32	38	2d	63	62	63	2c	61	65	73	31	39	32	2d	63	62	28-cbc,aes192-cb
0x0140	63	2c	61	65	73	32	35	36	2d	63	62	63	2c	61	72	63	c,aes256-cbc,arc
0x0150	66	6f	75	72	2c	72	69	6a	6e	64	61	65	6с	2d	63	62	four,rijndael-cb
0x0160	63	40	6c	79	73	61	74	6f	72	2e	6c	69	75	2e	73	65	c@lysator.liu.se
0x0170	99	00	00	bb	63	68	61	63	68	61	32	30	2d	70	6f	6c	»chacha20-pol
0x0180	79	31	33	30	35	40	6f	70	65	6e	73	73	68	2e	63	6f	y1305@openssh.co
0x0190	6d	2c	61	65	73	31	32	38	2d	63	74	72	2c	61	65	73	m,aes128-ctr,aes
0x01a0	31	39	32	2d			72		61	65	73	32	35	36	2d	63	192-ctr,aes256-c
0x01b0	74	72	2c	61	72	63	66	6f	75	72	32	35	36	2c	61	72	tr,arcfour256,ar

																	T
0x01c0	63	66	6f	75	72	31	32	38	2c	61	65	7 3	31	32	38	2d	cfour128,aes128-
0x01d0	63	62	63	2c	33	64	65	73	2d	63	62	63	2c	62	6c	6f	cbc,3des-cbc,blo
0x01e0	77	66	69	73	68	2d	63	62	63	2c	63	61	73	74	31	32	wfish-cbc,cast12
0x01f0	38	2d	63	62	63	2c	61	65	73	31	39	32	2d	63	62	63	8-cbc,aes192-cbc
0x0200	2c	61	65	73	32	35	36	2d	63	62	63	2c	61	72	63	66	,aes256-cbc,arcf
0x0210	6f	75	72	2c	72	69	6a	6e	64	61	65	6c	2d	63	62	63	our,rijndael-cbc
0x0220	40	6c	79	73	61	74	6f	72	2e	6c	69	75	2e	73	65	00	@lysator.liu.se.
0x0230	00	01	68	75	6d	61	63	2d	36	34	2d	65	74	6d	40	6f	humac-64-etm@o
0x0240	70	65	6e	73	73	68	2e	63	6f	6d	2c	75	6d	61	63	2d	penssh.com,umac-
0x0250	31	32	38	2d	65	74	6d	40	6f	70	65	6e	73	73	68	2e	128-etm@openssh.
0x0260	63	6f	6d	2c	68	6d	61	63	2d	73	68	61	32	2d	32	35	com,hmac-sha2-25
0x0270	36	2d	65	74	6d	40	6f	70	65	6e	73	73	68	2e	63	6f	6-etm@openssh.co
0x0280	6d	2c	68	6d	61	63	2d	73	68	61	32	2d	35	31	32	2d	m,hmac-sha2-512-
0x0290	65	74	6d	40	6f	70	65	6e	73	73	68	2e	63	6f	6d	2c	etm@openssh.com,
0x02a0	68	6d	61	63	2d	73	68	61	31	2d	65	74	6d	40	6f	70	hmac-sha1-etm@op
0x02b0	65	6e	73	73			63		6d		75		61	63	2d	36	enssh.com,umac-6
0x02c0	34	40	6f	70	65	6e	73	73	68	2e	63	6f	6d	2c	75	6d	4@openssh.com,um
0x02d0	61	63	2d	31	32	38	40	6f	70	65	6e	73	73	68	2e	63	ac-128@openssh.c
0x02e0	6f	6d	2c	68	6d	61	63	2d	73	68	61	32	2d	32	35	36	om,hmac-sha2-256
0x02f0	2c	68	6d	61	63	2d	73	68	61	32	2d	35	31	32	2c	68	,hmac-sha2-512,h
0x0300	6d	61	63	2d	73	68	61	31	2c	68	6d	61	63	2d	6d	64	mac-sha1,hmac-md
0x0310	35	2d	65	74	6d	40	6f	70	65	6e	73	73	68	2e	63	6f	5-etm@openssh.co
0x0320	6d	2c	68	6d	61	63	2d	72	69	70	65	6d	64	31	36	30	m,hmac-ripemd160
0x0330	2d	65	74	6d	40	6f	70	65	6e	73	73	68	2e	63	6f	6d	-etm@openssh.com
0x0340	2c	68	6d	61	63	2d	6d	64	35	2d	39	36	2d	65	74	6d	,hmac-md5-96-etm
0x0350	40	6f	70	65	6e	73	73	68	2e	63	6f	6d	2c	68	6d	61	@openssh.com,hma
0x0360	63	2d	6d	64	35	2c	68	6d	61	63	2d	72	69	70	65	6d	c-md5,hmac-ripem
0x0370	64	31	36	30	2c	68	6d	61	63	2d	72	69	70	65	6d	64	d160,hmac-ripemd
0x0380	31	36	30	40	6f	70	65	6e	73	73	68	2e	63	6f	6d	2c	160@openssh.com,
0x0390	68	6d	61	63	2d	6d	64	35	2d	39	36	00	00	01	68	75	hmac-md5-96hu
0x03a0	6d	61	63	2d	36	34	2d	65	74	6d	40	6f	70	65	6e	73	mac-64-etm@opens
0x03b0	73	68	2e	63	6f	6d	2c	75	6d	61	63	2d	31	32	38		sh.com,umac-128-
0x03c0	65	74	6d	40	-	70			73		68	2e	63	6f	6d		etm@openssh.com,
0x03d0	68						68										hmac-sha2-256-et
0x03e0	6d	40					73										m@openssh.com,hm
0x03f0		63					32										ac-sha2-512-etm@
0x0400	_						68			_					_		openssh.com,hmac
0x0410							65										-sha1-etm@openss
0x0420	68						75										h.com,umac-64@op
0x0430							63										enssh.com,umac-1
0x0440							6e										28@openssh.com,h
0x0450	6d						61										mac-sha2-256,hma
0x0460	63						2d										c-sha2-512,hmac-
0x0470	73	68					6d										sha1,hmac-md5-et
0x0480	6d	40					73										m@openssh.com,hm
0x0490		63					65										ac-ripemd160-etm
0x04a0	40						73										@openssh.com,hma
0x04b0	63	2d					39										c-md5-96-etm@ope
0x04c0	6e	73					6f										nssh.com,hmac-md
0x04d0	35						2d										5,hmac-ripemd160
0x04e0							72										,hmac-ripemd160@
0x04f0							68										openssh.com,hmac
0x0500	24	64	6/	25	2d	39	36	00	00	00	15	6e	6f	6e	65	2c	-md5-96none,
1	2 u	ou	0-	رر	24		50										mas sorring,

Fake SSH Handshake (C2-> Malware) 0x00000 ?? * 0x490 SSH Key Exchange Init (Contents ignored by Pygmy Goat)

```
Fake SSH Handshake (C2 -> Malware)

0x00000 ?? * 0x30

SSH Key Exchange
```

```
Fake SSH Handshake (Malware -> C2)
        00 00 00 bc 08 1f 00 00 00 33 00 00 00 0b 73 73
0x0000
                                                         ...¼.....3....ss
0x0010
        68 2d 65 64 32 35 35 31 39 00 00 00 20 3d 5f 84
                                                         h-ed25519... =_.
0x0020
       8d 6b d8 10 08 e4 91 22 7b 94 28 65 e0 e0 7a 76
                                                         .kØ..ä."{.(eààzv
0x0030
       83 3d 74 de 60 bf b7 4b 39 21 1d 99 1e 00 00 00
                                                         .=tÞ`¿⋅K9!.....
                                                          R.ºe(fVÔÍ}.Àm.è
0x0040
       20 52 91 ba 65 28 66 56 d4 cd 7d 06 c0 6d 06 e8
       88 01 8f 3e 3a 9a 1f 3f 1c f4 84 e6 57 39 75 f8
                                                         ...>:..?.ô.æW9uø
0x0050
0x0060
                                                         ....S....ssh-ed2
       1b 00 00 00 53 00 00 00 0b 73 73 68 2d 65 64 32
                                                         5519...@)ÌðÌ.ÅFn
0x0070
       35 35 31 39 00 00 00 40 29 cc f0 cc 16 c5 46 6e
0x0080
       52 19 82 8e 86 65 42 8c 1f 1a d4 c3 a5 b1 cb fc
                                                         R....eB...ÔÃ¥±Ëü
                                                         À&11<\.:$}äÓWmÚ.
0x0090
       c0 26 6c 31 3c 5c 90 3a 24 7d e4 d3 57 6d da 8e
       cb f4 66 d1 cb 81 4f 63 fd 4a fa 06 e4 7e 4c a0
                                                         ËôfÑË.OcýJú.ä~L
0x00a0
0x00b0
        95 91 bd cb 97 a4 b3 0f 00 00 00 00 00 00 00 00
                                                         ..½Ë.¤³.....
       00 00 00 0c 0a 15 00 00 00 00 00 00 00 00 00
0x00c0
                                                         SSH Key Exchange
```

```
Fake SSH Handshake (C2 -> Malware)

0x0000 ?? * 0x10

SSH New Keys
```

After the fake SSH handshake is complete, Pygmy Goat continues to establish a legitimate TLS handshake over the fake SSH TCP connection, following the same path as with the ICMP connect-back.

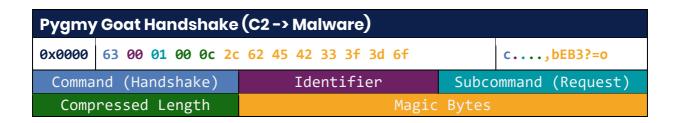
This is somewhat odd as TLS handshakes are typically initiated by the TCP client, whereas in this case Pygmy Goat is the TCP server but establishes the TLS handshake as though it was the client; i.e, sending the <code>client Hello</code>, followed by the TCP client sending the <code>server Hello</code>.

C2 Tasking

Regardless of which mechanism was used to establish the TLS connection to the C2 server, subsequent data sent from the server to Pygmy Goat follows the same code path.

Data sent over the C2 TLS channel in either direction consists of a command byte, an identifier byte, a subcommand byte, and a two-byte big-endian length, followed by an optional LZOIX compressed data section. The identifier byte is unused for simple request-response commands, and the value sent by the server is simply echoed back in the response, however for long running commands it is used to specify which instance of a previous command to interact with, e.g, to stop a previously started packet capture. The first command packet received by Pygmy Goat following the TLS handshake is expected to be another handshake containing a sequence of expected magic bytes:

All example command packets are with TLS stripped and the LZOIX data decompressed, to make the data legible. For small packets of data the LZOIX algorithm increases the length after 'compression' due to a header, hence the length being greater than the length of the uncompressed bytes in some cases. Unless otherwise stated as 'LE' (Little Endian), all numeric values are transmitted as Big Endian values.





Following the handshake, Pygmy Goat will start processing subsequent packets as commands.

0x01 DateTime

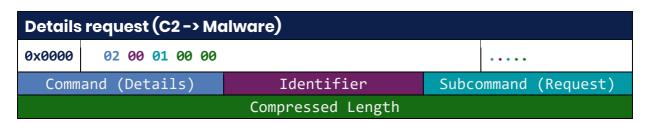
Pygmy Goat responds with the current date and time, formatted with the ctime C function.



DateTi	DateTime response (Malware -> C2)																
0x0000 0x0010 0x0020	31	32	3a	33	23 37	54 3a	75 33	65 33	20 20	4d 32	61 30	72 32	20 34	31 20	34 28	20 44	#Tue Mar 14 12:37:33 2024 (D ATE)
Command (DateTime)									Ide	ent	ifi	mmand (Response)					
Compressed Length							Formatted date time										

0x02 Details

Pygmy Goat responds with the victim system details from the uname C function.



```
Details response (Malware -> C2)
0x0000
       02 00 06 00 8d 53 79 73 6e 61 6d 65 3a 20 20 4c
                                                         ....Sysname: L
       69 6e 75 78 0a 4e 6f 64 65 6e 61 6d 65 3a 20 75
0x0010
                                                         inux.Nodename: u
0x0020 62 75 6e 74 75 0a 52 65 6c 65 61 73 65 3a 20 20
                                                        buntu.Release:
0x0030 34 2e 31 30 2e 30 2d 32 38 2d 67 65 6e 65 72 69
                                                        4.10.0-28-generi
0x0040 63 0a 56 65 72 73 69 6f 6e 3a 20 20 23 33 32 7e
                                                        c.Version: #32~
       31 36 2e 30 34 2e 32 2d 55 62 75 6e 74 75 20 53
                                                        16.04.2-Ubuntu S
0x0050
0x0060 | 4d 50 20 54 68 75 20 4a 75 6c 20 32 30 20 31 30
                                                        MP Thu Jul 20 10
0x0070
       3a 31 39 3a 31 33 20 55 54 43 20 32 30 31 37 0a
                                                        :19:13 UTC 2017.
       4d 61 63 68 69 6e 65 3a 20 20 69 36 38 36
                                                        Machine: i686
0x0080
  Command (Details)
                               Identifier
                                                 Subcommand (Response)
  Compressed Length
```

0x03 System Shell

Pygmy Goat forks a new /bin/sh process using code copied from *The Linux Programming Interface*², passing data to/from the socket to/from the shell child process. The identifier byte is used to support opening multiple shells at once.

Shell st	Shell start request (C2 -> Malware)											
0x0000	0x0000 03 7b 01 00 08 00 04 00 00 .{											
Com	Command (System Identifier (123) Subcommand (Start) Shell)											
Comp	Compressed Length Buffer window size (1024, LE)											

Shell st	Shell start response (Malware -> C2)											
0x0000	03 7b 02 00 00			.{								
Com	Command (System Identifier Subcommand (Started) Shell)											
	Compressed Length											

Shell ou	Shell output (Malware -> C2)												
0x0000	03 7b 03 00 06 23	20	.{#										
Command	(System Shell)	Identifier	Subcommand (IO)										
Comp	ressed Length	Shell output ('# ')											

Shell in	Shell input (C2 -> Malware)												
0x0000	x0000 03 7b 03 00 08 70 77 64 0a .{pwd.												
Com	mand (System Shell)	Su	bcommand (IO)										
Comp	Compressed Length Shell input ('pwd\n')												

² https[:]//man7[.]org/tlpi/code/online/dist/pty/pty_fork.c.html

Shell o	Shell output (Malware -> C2)																			
0x0000 0x0010 0x0020		73															.{pwd/home/ user/libsophos #			
Command (System Shell)							Identifier									Subcommand (IO)				
Compr	esse	Lei	ngt	h		Shell output ('pwd\r\n/home/user/libsophos\r\n# ')														

Shell st	Shell stop request (C2 -> Malware)											
0x0000	000 03 7b 05 00 00 .{											
Com	Command (System Identifier Subcommand (Stop) Shell)											
	Compressed Length											

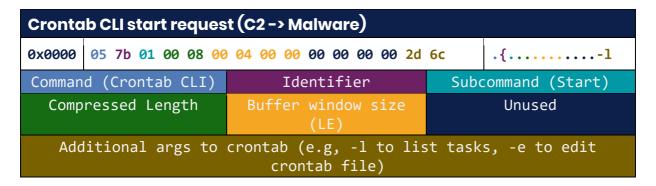
Shell st	Shell stop response (Malware -> C2)												
0x0000	03 7b 06 00 00			.{									
Command	(System Shell)	Identifier	Subc	ommand (Stopped)									
		Compressed Length											

0x04 CLI Shell

Pygmy Goat forks a new /bin/csh process, and otherwise operates in the same manner as the System Shell command including the command packets and control flow, with the sole exception of the Command byte being 0x04 instead of 0x03; as such, example packets have not been included.

0x05 Crontab

Pygmy Goat forks a new execution of crontab using the statically compiled embedded BusyBox instance, otherwise operating similarly to the previous two commands. This provides the actor with an interactive instance of crontab, enabling them to create scheduled tasks on the victim device to execute when the actor isn't actively interacting with the system.





Cronta	Crontab CLI output (Malware -> C2)																
		63	68	6f	20	70	77	6e	64	20	3e	20	2f	68			.{!30 * * * * echo pwnd > /hom e/user/pwnd
Command (Crontab CLI))	Identifier Subcommand (IO)										
Comp	Compressed Length						CLI output										

Note, the 'Stopped' message from the malware is sent automatically when the child <code>crontab</code> process exits. In the above example, the C2 server sent the '-l' argument which causes crontab to list the current cron tasks and then exit; hence the 'IO' subcommand containing the standard output, followed by the Stopped 'subcommand'.

0x06 Packet Capture

Pygmy Goat uses the <code>libpcap</code> library to start capturing traffic on the specified interface according to the specified filter string until a subsequent command is sent to tell it to stop.

Packet	Packet capture start request (C2 -> Malware)												
0x0000 0x0010	000 06 7b 01 00 11 00 05 00 04 65 6e 73 33 33 69 63 .{ens33ic mp												
Com	mand (Packet Capture)	Identifier	Subcommand (Start)										
Comp	ressed Length	Interface name length	Filter string length										
Int	terface name	Filter string											

Packet	Packet capture start response (Malware -> C2)															
0x0000 0x0010													00	00	00	.{Ôò;
Com		Identifier									Subco	ommand (Started)				
Comp	Compressed Length								Capture metadata, including link type							

Packet	Packet capture data (Malware -> C2)													
0x0000	0x0000 06 7b 03 00 5d bb 08 10 67 68 69 .{]»ghi													
Com	mand (Packet Capture)	Identifier	Subc	command (Packet)										
Compressed Length Single pcap frame														

Packet	Packet capture stop request (C2 -> Malware)											
0x0000	06 7b 05 00 00			.{								
Com	Command (System Identifier Subcommand (Stop) Shell)											
Compressed Length												

Packet	Packet capture response (Malware -> C2)												
0x0000	0000 06 7b 06 00 00 .{												
Com	mand (System Shell)	Subcommand (Stopped)											
	Compressed Length												

0x07 EarthWorm Reverse Socks Proxy

Pygmy Goat reads a new hostname/IP address and TCP port from the compressed data, and then calls through to a copied version of the EarthWorm³ source code, into the <code>create_rssocks_server</code> function⁴, passing the address, port, and hardcoded timeout of 10 seconds.

EarthWorm is an open-source network tunnelling tool designed for offensive capabilities, in particular offering a reverse SOCKS5 proxy server to enable penetration through firewalls. While EarthWorm isn't directly malicious, it has been used by threat actors previously, as noted in reporting by Mandiant⁵ and CrowdStrike⁶. The original developer has since taken down the source code from their github page, although it remains available in mirrored repositories⁷.

³ https[:]//rootkiter[.]com/EarthWorm/en/index.html

⁴ https[:]//github[.]com/anhilo/xiaogongju/blob/master/rssocks_pro.c#L3

⁵ https[:[//www.mandiant[.]com/resources/blog/pst-want-shell-proxyshell-exploiting-microsoft-exchange-servers

⁶ https[:]//www.crowdstrike[.]com/blog/overwatch-insights-reviewing-a-new-intrusion-targeting-mac-systems/

⁷ https[:]//github[.]com/anhilo/xiaogongju/

Reverse	Reverse proxy start request (C2 -> Malware)																
0x0000	07	7 b	01	00	27	65	78	61	6d	70	6c	65	2 e	63	6f	6d	.{example.com
0x0010	00	00	00	00	00	00	00	00	00	00	00	00	00	00	00	00	• • • • • • • • • • • • • • • • • • • •
0x0020	99	00	00	00	00	00	00	00	00	00	00	00	00	00	00	00	• • • • • • • • • • • • • • • • • • • •
0x0030	00	00	00	00	00	00	00	00	00	00	00	00	00	00	00	00	• • • • • • • • • • • • • • • • • • • •
0x0040	00	00	00	00	00	00	00	00	00	00	00	00	00	00	00	00	• • • • • • • • • • • • • • • • • • • •
0x0050	00	00	00	00	00	00	00	00	00	00	00	00	00	00	00	00	• • • • • • • • • • • • • • • • • • • •
0x0060	00	00	00	00	00	00	00	00	00	00	00	00	00	00	00	00	• • • • • • • • • • • • • • • • • • • •
0x0070	00	00	00	00	00	00	00	00	00	00	00	00	00	00	00	00	• • • • • • • • • • • • • • • • • • • •
0x0080	00	00	00	00	00	00	00	00	00	00	00	00	00	00	00	00	• • • • • • • • • • • • • • • • • • • •
0x0090	00	00	00	00	00	00	00	00	00	00	00	00	00	00	00	00	• • • • • • • • • • • • • • • • • • • •
0x00a0	00	00	00	00	00	00	00	00	00	00	00	00	00	00	00	00	• • • • • • • • • • • • • • • • • • • •
0x00b0	00	00	00	00	00	00	00	00	00	00	00	00	00	00	00	00	• • • • • • • • • • • • • • • • • • • •
0x00c0	00	00	00	00	00	00	00	00	00	00	00	00	00	00	00	00	
0x00d0	00	00	00	00	00	00	00	00	00	00	00	00	00	00	00	00	
0x00e0	00	00	00	00	00	00	00	00	00	00	00	00	00	00	00	00	• • • • • • • • • • • • • • • • • • • •
0x00f0	00	00	00	00	00	00	00	00	00	00	00	00	00	00	00	00	
0x0100	0x0100 00 00 00 00 00 22																••••",
Comi	Command (Proxy)								Ide	ent	ifi	er				Sub	command (Start)
Comp	Compressed Length							EarthWorm server address (256 bytes null padded)								art	hWorm server TCP port (8888)

Reverse	Reverse proxy start response (Malware -> C2)		
0x0000	07 7b 02 00 00		}
Command (Proxy)		Identifier	Subcommand (Started)
	Compressed Length		

In a forked process, Pygmy Goat then establishes a new TCP connection to the address and port contained in the start request data.

Whilst the channel used to request that Pygmy Goat create a reverse SOCKS proxy is TLS-encrypted, the EarthWorm channel itself is not, and as such subsequent packet examples are raw TCP.

EarthWorm Client Request (Malware -> EarthWorm Server)			
0x0000	0x0000 01 01 00 00 00 00		
Турє	(Handshake)	Subtype (Request)	Pool Number

EarthWorm Server Response (EarthWorm Server -> Malware)			
0x0000	0x0000 01 02 00 00 00 00		
Type (Handshake)		Subtype (Response)	Pool Number

EarthW	EarthWorm Assign Pool Number (EarthWorm Server -> Malware)				
0x0000	01 03 00 00 04 d2ò				
Type (Handshake)		Subtype (Assign Pool Num)	Pool Number		

Pool numbers are used so a single EarthWorm server can distinguish between multiple clients.

Pygmy Goat then establishes a new TCP connection to the EarthWorm server, this time using the Pool Number it's just been assigned, to request a remote tunnel.

EarthWorm Request Remote Tunnel (Malware -> EarthWorm Server)			
0x0000 01 04 00 00 04 d2ò			
Type (Handshake)	Subtype (Tunnel Request)	Pool Number	

EarthWorm Remote Tunnel Created (EarthWorm Server -> Malware)				
0x0000 01 05 00 00 04 d2ò				
Type (Handshake)	Subtype (Tunnel Response)	Pool Number		

At this point the EarthWorm server creates a new locally listening port, which a SOCKS5 client can connect into. All raw data sent through the locally listening port is tunnelled directly through to Pygmy Goat, which behaves as a SOCKS5 server, enabling the actor to send SOCKS traffic from their local end, through the firewall device and beyond.

Of note with EarthWorm, regardless of which authentication methods the SOCKS5 client states it supports, the EarthWorm SOCKS5 server running in Pygmy Goat will always choose 'No Authentication'. EarthWorm also only

supports the remote address being specified as IPv4, and finally, after establishing the remote connection to the IPv4 address and port specified by the SOCKS5 client, the server will respond stating that its local bind address and port is \x41\x41\x41\address and \x41\x41\x41

Proxied Curl Request, Client Greeting (Curl -> EW Server -> Malware)				
0x0000	0x0000 05 02 00 02			
SOCKS Version Num Auth		Num Auth	No a	uth & User/Pass

Proxied	Proxied Curl Request, Server Choice (Malware -> EW Server -> Curl)		
0x0000	05 00		
SOCKS Version Auth choice (No auth)		auth)	

Proxied Curl Request, Client Connection Request (Curl -> EW Server -> Malware)				
0x0000	05 01 00 01 c0 a8 06 01 1a 0aÀ"			
SOCKS Version		Establish TCP Connect		Reserved
Address Type (IPv4)		Packed IPv4 Address		TCP port

Proxied Curl Request, Server Response (Malware -> EW Server -> Curl)			
0x0000 05 00 00 01 41 41 41 41 41 41AAAAAA			
SOCKS Version	Request Granted	Reserved	
Address Type (IPv4)	Packed IPv4 Bind Address	TCP bind port	

Example Network Diagram

In the below example, the actor uses the ICMP wakeup method to establish a TLS connection to the IP and port inside the encrypted ICMP packet data. Pygmy Goat establishes a TCP & TLS connection to the C2 server, verifying the C2 server's TLS certificate against the embedded CA cert. The C2 server performs the Pygmy Goat handshake, followed by a task: to establish a reverse SOCKS5 EarthWorm connection with the IP and port inside the task data. After establishing the reverse tunnel, a SOCKS5 client can connect into the EarthWorm server on a newly opened port to send tunnelled data which will ultimately come out of the victim's network interface.

SOCKS5 Client Victim Wakeup Server C2 Server EarthWorm Server Encrypted ICMP Wakeup TCP/TLS Handshake Pygmy Goat Handshake Pygmy Goat Task - EarthWorm TCP Handshake EarthWorm Handshake EarthWorm assign Pool Number EarthWorm Request Tunnel TCP Handshake SOCKS5 Open Tunnelled Traffic Proxied Data

Conclusion

While not containing any novel techniques, Pygmy Goat is quite sophisticated in how it enables the actor to interact with it on demand, while blending in with normal network traffic. The code itself is clean, with short, well-structured functions aiding future extensibility, and errors are checked throughout, suggesting it was written by a competent developer or developers.

Although Pygmy Goat has so far only been seen on Sophos XG Firewalls, design choices suggest that it could be intended for use on an array of Linux devices rather than specifically targeted. The malware has multiple methods of comms wake-up, as well as two separate remote shells, /bin/sh and /bin/csh, which would likely be considered unnecessary effort if the malware had been developed for a specific device. Pygmy Goat does not rely on any device-specific external libraries and will run on a base Ubuntu distribution.

In particular, the embedded Root CA Certificate, which claims to have been issued by 'FortiGate, Fortinet Ltd.', as well as one of the IPC Unix sockets having the filename '.fgmon_cli.ipc', suggests that Pygmy Goat may have initially been intended to execute on FortiGate devices. Recent reporting from Mandiant shows attacks on FortiGate devices, with CASTLETAP having similar TTPs to Pygmy Goat, such as an encrypted ICMP packet containing C2 information being used to establish a reverse SSL connection⁸.

-

⁸ https[:]//www.mandiant[.]com/resources/blog/fortinet-malware-ecosystem

Detection

Indicators of compromise

Туре	Description	Values
Path	Copied malware path	/lib/libsophos.so
Path	IPC Unix server socket	/tmp/.sshd.ipc
Path	IPC Unix client socket	/tmp/.fgmon_cli.ipc
Path	IPC Unix server socket from older sample	/tmp/.goat.ipc
Path	Single instance pid file	/var/run/sshdd.pid
Path	Single instance pid file from older sample	/var/run/goat.pid

Rules and signatures

condition:

}

Description	Pygmy Goat AES key built on the stack or in data	
Precision	No false positives in VirusTotal retro hunt over the previous 12 months	
Rule type	YARA	
rule pygmy_goa	at_aes_key	
{		
meta:		
	r = "NCSC"	
	iption = "Pygmy Goat AES key built on the stack or in data"	
	= "2024-11-07" = "71f70d61af00542b2e9ad64abd2dda7e437536ff"	
IIdSIII	- /11/0d01a100342b2e9ad04abd2dda/e43/33011	
strings	:	
\$0	$dword 1 = { 59 4b 6e 77 }$	
\$0	$dword_2 = { 51 6a 6d 41 }$	
\$0	$dword_3 = \{ 54 62 41 6e \}$	
\$0	$dword_4 = { 52 6f 5a 6d }$	
\$0	$dword_5 = \{ 30 66 47 37 \}$	
· ·	$dword_6 = { 55 5a 57 62 }$	
	$dword_7 = { 32 59 55 78 }$	
\$0	$dword_8 = \{ 55 51 50 77 \}$	

(uint32(0) == 0x464c457f) and filesize < 5MB and all of them

Description Precision Rule type

Pygmy Goat magic byte sequences used in C2 comms

No false positives in VirusTotal retro hunt over the previous 12 months

YARA

```
rule pygmy_goat_magic_strings
     meta:
       author = "NCSC"
       description = "Pygmy Goat magic byte sequences used in C2 comms"
       date = "2024-10-22"
       hash1 = "71f70d61af00542b2e9ad64abd2dda7e437536ff"
     strings:
            $c2_magic_handshake = ",bEB3?=o"
            $fake ssh banner = "SSH-2.0-D8pjE"
            $fake_ed25519_key = { 29 cc f0 cc 16 c5 46 6e 52 19 82 8e 86
65 42 8c 1f 1a d4 c3 a5 b1 cb fc c0 26 6c 31 3c 5c 90 3a 24 7d e4 d3 57
6d da 8e cb f4 66 d1 cb 81 4f 63 fd 4a fa 06 e4 7e 4c a0 95 91 bd cb 97
a4 b3 Of }
     condition:
            (uint32(0) == 0x464c457f) and any of them
}
```

 Description
 EarthWorm pool num generation x86 assembly

 Precision
 Signature is looking for use of EarthWorm in an x86 ELF binary, which may include benign uses

 Rule type
 YARA

```
rule earthworm id generation x86
      meta:
         author = "NCSC"
         description = "EarthWorm pool num generation x86 assembly"
         date = "2024-10-22"
         hash1 = "71f70d61af00542b2e9ad64abd2dda7e437536ff"
       strings:
              $chartoi = {
                                       // MOV
                     8b 45 ??
                                                      EAX, dword ptr [EBP + ??]
                                      // SHL
                     c1 e0 07
                                                        EAX,0x7
                                       // MOV
                                                      ECX, EAX
                     89 cl
                                    // MOV EDX, dword ptr [EBP + ??]

// MOV EAX, dword ptr [EBP + ??]

// ADD EAX, EDX

// MOVZX EAX, byte ptr [EAX]

// MOVSX EAX, AL
                     8b 55 ??
                     8b 45 ??
                     01 d0
                     0f b6 00
                     Of be c0
                                      // ADD
                     01 c8
                                                       EAX, ECX
                     89 45 ?? // MOV
83 6d ?? 01 // SUB
                                                      dword ptr [EBP + ??],EAX
                                                      dword ptr [EBP + ??],0x1
              }
       condition:
              (uint32(0) == 0x464c457f) and all of them
}
```

Description	Pygmy Goat Fake SSH handshake		
Precision	Unknown, presumed high due to fake SSH protocol version		
Rule type	Snort v2		
<pre>alert tcp any 22 -> any any (msg: "Pygmy Goat Fake SSH handshake"; content: "SSH-2.0-D8pjE"; offset: 0; depth: 13; classtype:trojan- activity;)</pre>			

Description	Pygmy Goat Fake SSH ed25519 key	
Precision	Unknown, presumed high due to content length	
Rule type	Snort v2	

alert tcp any 22 -> any any (msg: "Pygmy Goat Fake SSH ed25519
key"; content:

"|29ccf0cc16c5466e5219828e8665428c1f1ad4c3a5b1cbfcc0266c313c5c903a 247de4d3576dda8ecbf466d1cb814f63fd4afa06e47e4ca09591bdcb97a4b30f|"; offset: 120; depth: 64; classtype:trojan-activity;)

MITRE ATT&CK®

This report has been compiled with respect to the MITRE ATT&CK® framework, a globally accessible knowledge base of adversary tactics and techniques based on real-world observations.

Tactic	ID	Technique	Procedure
Persistence	<u>T1574.006</u>	Dynamic Linker Hijacking	Pygmy Goat uses the LD_PRELOAD environment variable to inject into sshd
Execution	<u>T1059.004</u>	Command and Scripting Interpreter: Unix Shell	Pygmy Goat can create a /bin/sh or /bin/csh remote shell
	<u>T1053.003</u>	Scheduled Task/Job: Cron	Pygmy Goat can create arbitrary cron tasks using crontab
	<u>11559</u>	Inter-Process Communication	Pygmy Goat uses Unix sockets for inter- process communication between parent and forked child processes
Discovery	<u>11040</u>	Network Sniffing	Pygmy Goat can use libpcap to sniff network traffic according to a BPF filter and exfiltrate it to the C2
Command and Control	<u>T1205.001</u>	Traffic Signaling: Port Knocking	Pygmy Goat listens on an ICMP raw socket for encrypted packets containing magic bytes and the C2 address to connect back to
	<u>T1001.003</u>	Data Obfuscation: Protocol Impersonation	Pygmy Goat responds to an SSH connection that sends magic bytes with a fake SSH handshake
	<u>T1573.002</u>	Encrypted Channel: Asymmetric Cryptography	Pygmy Goat encrypts C2 communications with TLS
	<u>11572</u>	Protocol Tunneling	Pygmy Goat can create a reverse SOCKS5 proxy server to tunnel traffic through it
Collection	<u>T1560.002</u>	Archive Collected Data: Archive via Library	Pygmy Goat compresses its C2 communications with LZO1X
Exfiltration	<u>T1041</u>	Exfiltration Over C2 Channel	Pygmy Goat exfiltrates its result data over its C2 channel

Appendix

TLS Root CA Certificate

----BEGIN CERTIFICATE----

MIIC3zCCAccCFB8e5bk6nwcaR66tdgFt7kh7iw19MA0GCSqGSIb3DQEBCwUAMCwx FjAUBgNVBAoMDUZvcnRpbmV0IEx0ZC4xEjAQBgNVBAMMCUZvcnRpR2F0ZTAeFw0y MTA4MzEwMTU0NDJaFw0zMTA4MjkwMTU0NDJaMCwxFjAUBqNVBAoMDUZvcnRpbmV0 IEx0ZC4xEjAQBgNVBAMMCUZvcnRpR2F0ZTCCASIwDQYJKoZIhvcNAQEBBQADggEP ADCCAQoCggEBAOOUTvHfYvBeIKqKYWV5xfoJW4hsHZbMHSWefuUiYSLDliBDWV8e 4hBdi6krF8YGGRkKlHPZcfTHzJQmYwBG2mAjEWiIQm3Z0aD4wJjnF/B0VAYDTG29 Vqj+PFU5UsckGeWqTomKOFwutazXiUWicGjzTJErhVj26AgXUPiKO5VHBdHR/xqW xJ5ed4L000W4c/WYQjUReeiKw2iP3bAtrglXWInJexiWzA/FzsRTbwCUexGmXhwG 65QsW5t4beDCBHMJN/uP6Q7kIqtDe3/JL8osT0UmGTEcQBx1mkc7Nb6dMgabHPoM NWbGLlxRKxb9+H0XGq+effuFMr9CUXb60PcCAwEAATANBgkqhkiG9w0BAQsFAAOC AQEAHiZODxXlTEykWJxKDcKXhv02T04C6jhDotr1xYiXha9s+o83h/Q9SFnCL7mP 1KKB/hRA6/CwXH/P9YUR0OnbPEsUJoQp3jbcXV5m/Xen/Zss+AIwCtLVy20ctPCn svXbPp01Ef69fqByXmL1qB+03dk4QTsy96yrfIPCIXMn7Q3A5LZ2AMBSq/+YJ4xP Il+oGhm90WUbr4PqMS+DqTHuf+qhxxHTqbRtLdCvGLA8fu6CcM8rwGae48aE/+qU MaavuO9VUiW8eGdouyVZvGhutVpWWYABrslchLpZEF48pEFMk9ChLU9/17Qd1zqQ Ug/Gkjn036B8ZfA3xdCpTd7ldA==

----END CERTIFICATE----

```
X509 Certificate:
Version: 1
Serial Number: 1f1ee5b93a9f071a47aead76016dee487b8b0d7d
Signature Algorithm:
    Algorithm ObjectId: 1.2.840.113549.1.1.11 sha256RSA
    Algorithm Parameters:
    05 00
Issuer:
    CN=FortiGate
    O=Fortinet Ltd.
 Name Hash(sha1): b87a11fc647eed1aed3543237cb1540d99ead580
 Name Hash (md5): d45eadb1d50562927512b7f545a02b65
NotBefore: 8/31/2021 1:54 AM
NotAfter: 8/29/2031 1:54 AM
Subject:
   CN=FortiGate
   O=Fortinet Ltd.
 Name Hash(sha1): b87a11fc647eed1aed3543237cb1540d99ead580
 Name Hash (md5): d45eadb1d50562927512b7f545a02b65
Public Key Algorithm:
   Algorithm ObjectId: 1.2.840.113549.1.1.1 RSA (RSA SIGN)
   Algorithm Parameters:
   05 00
Public Key Length: 2048 bits
Public Key: UnusedBits = 0
    0000 30 82 01 0a 02 82 01 01 00 ed 14 4e f1 df 62 f0
    0010    5e    20    aa    8a    61    65    79    c5          fa    09    5b    88    6c    1d    96    cc
    0020 1d 25 9e 7e e5 22 61 22 c3 96 20 43 59 5f 1e e2
    0030 10 5d 8b a9 2b 17 c6 06 19 19 0a 94 73 d9 71 f4
    0040 c7 cc 94 26 63 00 46 da 60 23 11 68 88 42 6d d9
    0050 d1 a0 f8 c0 98 e7 17 f0 74 54 06 03 4c 6d bd 56
    0060 a8 fe 3c 55 39 52 c7 24 19 e5 aa 4e 89 8a 38 5c
    0070 2e b5 ac d7 89 45 a2 70 68 f3 4c 91 2b 85 58 f6
    0080 e8 08 17 50 f8 8a 3b 95 47 05 d1 d1 ff 1a 96 c4
    0090 9e 5e 77 82 f4 38 e5 b8 73 f5 98 42 35 11 79 e8
    00a0 8a c3 68 8f dd b0 2d ae 09 57 58 89 c9 7b 18 96
    00b0 cc 0f c5 ce c4 53 6f 00 94 7b 11 a6 5e 1c 06 eb
    00c0 94 2c 5b 9b 78 6d e0 c2 04 73 09 37 fb 8f e9 0e
    00d0 e4 22 ab 43 7b 7f c9 2f ca 2c 4f 45 26 19 31 1c
    00e0 40 1c 75 9a 47 3b 35 be 9d 32 06 9b 1c fa 0c 35
    00f0 66 c6 2e 5c 51 2b 16 fd f8 7d 17 1a af 9e 7d fb
    0100 85 32 bf 42 51 76 fa d0 f7 02 03 01 00 01
Certificate Extensions: 0
Signature Algorithm:
    Algorithm ObjectId: 1.2.840.113549.1.1.11 sha256RSA
    Algorithm Parameters:
    05 00
Signature: UnusedBits=0
    0000 74 e5 de 4d a9 d0 c5 37 f0 65 7c a0 df f4 39 92
    0010 c6 0f 52 10 38 d7 1d b4 d7 7f 4f 2d a1 d0 93 4c
    0020 41 a4 3c 5e 10 59 ba 84 5c c9 ae 01 80 59 56 5a
    0030 b5 6e 68 bc 59 25 bb 68 67 78 bc 25 52 55 ef b8
    0040 af a6 31 14 e8 ff 84 c6 e3 9e 66 c0 2b cf 70 82
         ee 7e 3c b0 18 af d0 2d 6d b4 81 d3 11 c7 21 e8
    0050
         7f ee 31 a9 83 2f 31 e0 83 af 1b 65 d1 bd 19 1a
    0060
    0070 a8 5f 22 4f 8c 27 98 ff 83 52 c0 00 76 b6 e4 c0
    0080 Od ed 27 73 21 c2 83 7c ab ac f7 32 3b 41 38 d9
```

```
0090 dd b4 1f 80 f5 62 5e 72 00 7e bd fe 11 25 9d 3e
    00a0 db f5 b2 a7 f0 b4 1c 6d cb d5 d2 0a 30 02 f8 2c
    00b0 9b fd a7 77 fd 66 5e 5d dc 36 de 29 84 26 14 4b
    00c0 3c db e9 d0 11 85 f5 cf 7f 5c b0 f0 eb 40 14 fe
    00d0 81 a2 d4 8f b9 2f c2 59 48 3d f4 87 37 8f fa 6c
         af 85 97 88 c5 f5 da a2 43 38 ea 02 ee 4c 36 fd
    00e0
    00f0 86 97 c2 0d 4a 9c 58 a4 4c 4c e5 15 0f 74 26 1e
Signature matches Public Key
Root Certificate: Subject matches Issuer
Key Id Hash(rfc-sha1): 241a37a7ac3e26d8d703a8058ffe100dd1150193
Key Id Hash(sha1): d05ec61f560ec38990760bbb71339e09ebd3a4cc
Key Id Hash(bcrypt-shal): 1febcf83a6f6e2598a5288a0e57742d1fc6e7620
Key Id Hash(bcrypt-sha256):
efbb9150e66eff1492404ca6bfb219dd656c640814e27cfb3e757ff94fe6aa5a
Key Id Hash(md5): eae7cc16a30ed5a98916f9f381a5bcb2
Key Id Hash(sha256):
8049bd8e86a6b5f382639b0739c78c5fd55780c72d3b5c9a6084e22981f9dc51
Key Id Hash(pin-sha256): frcO5XKYZ/rwLDKF6EeMNz4MYTQrkNTwd1VPrxMDwSo=
Key Id Hash(pin-sha256-hex):
7eb70ee5729867faf02c3285e8478c373e0c61342b90d4f077554faf1303c12a
Cert Hash(md5): e1b9842e7e0b9cf722bcc7d08c768486
Cert Hash(sha1): 8d453ff52947af1842a0231d74ffbb6faacf6167
Cert Hash(sha256):
f85280bd427aa2e9d714ea3bc11febf5a436cfc04fcbbe708c2592a88b6000a3
Signature Hash:
ef0ae22901ab9ab07f3b6e1f80ee41cd21deee957e81d7a48fac2517ae5ce87e
```

Disclaimer

This report draws on information derived from NCSC and industry sources. Any NCSC findings and recommendations made have not been provided with the intention of avoiding all risks and following the recommendations will not remove all such risk. Ownership of information risks remains with the relevant system owner at all times.

This information is exempt under the Freedom of Information Act 2000 (FOIA) and may be exempt under other UK information legislation.

Refer any FOIA queries to ncscinfoleg@ncsc.gov.uk.

All material is UK Crown Copyright ©